Quarterly Report on Remittance Inflows:

April-June 2018¹



Bangladesh Bank

Research Department

External Economics Division

¹Comments on any aspects of the report are highly welcome and can be sent to Md. Syedul Islam, Deputy General Manager, Research Department, Bangladesh Bank E-mail: syedul.islam@bb.org.bd and Ms. Shampa Chakraborty, Joint Director, Research Department, Bangladesh Bank. E-mail: shampa.chakraborty@bb.org.bd.

Quarterly Report on Remittance Inflows

Preparation Team

Editor

Dr. Md. Akhtaruzzaman, Economic Adviser

Co-Editor

Mahfuza Akther, General Manager

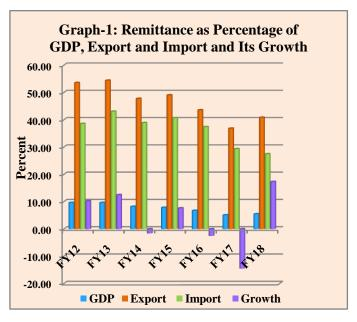
Team Members

Md. Syedul Islam, Deputy General Manager

Shampa Chakraborty, Joint Director

Introduction

Remittance is the second highest source of foreign currency earnings in Bangladesh after exports of readymade garments (RMG). However, remittance can be considered as the highest one in terms of net earnings since in case of exporting RMG a significant portion of earnings is foregone for importing its raw materials. Remittance plays an important overall role on the economy of Bangladesh. World Bank ranked Bangladesh as ninth in the world and third



in the South Asia Region for remittance inflow based on the data of 2017. Bangladesh joined the 10 billion USD club of remittance inflow in FY10.

Foreign employment and remittance sent by the Bangladeshi expatriates make immense contribution to the economic development of Bangladesh in many ways such as lowering unemployment, poverty alleviation and boosting foreign exchange reserve. The pattern and use of remittance is the most important factor for economic development. If expatriates' earnings are invested in productive fields, it can contribute to output growth, employment, etc. In FY18, remittance was 5.50 percent of country's GDP and 40.86 percent of total export earnings and 27.51 percent of import payments (f.o.b) (Table-1).In addition, remittances play a supportive role in boosting up current account surplus.

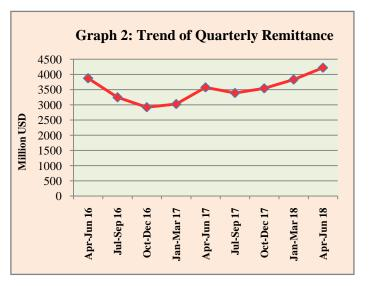
Gross remittance earnings achieved a higher growth of 17.3 percent to USD 14981.69 million in FY18 compared to USD 12769.45 million of FY17. One of the contributing factors behind this growth was strong supervision of Bangladesh Bank. Government has taken legal actions against some source countries for using informal channel for sending remittance which might increase the flow of remittance in formal channels. Moreover, Bangladesh Bank had simplified the approval policy of drawing arrangements between foreign exchange houses and domestic banks.

Remittance as %	Remittance as % of Export	Remittance as % of Import	Growth (%) of
of GDP	Earnings (f.o.b)	Payments (f.o.b)	Remittance
7.51	49.60	38.54	24.50
8.64	55.93	40.62	32.39
9.44	62.11	47.70	22.28
9.52	67.80	46.29	13.40
9.05	50.64	34.61	6.03
9.63	53.58	38.59	10.24
9.64	54.43	43.07	12.51
8.21	47.78	38.91	-1.61
7.85	49.08	40.67	7.64
6.74	43.59	37.42	-2.51
5.11	36.85	29.36	-14.48
5.50	40.86	27.51	17.32
	of GDP 7.51 8.64 9.44 9.52 9.05 9.63 9.64 8.21 7.85 6.74 5.11	of GDP Earnings (f.o.b) 7.51 49.60 8.64 55.93 9.44 62.11 9.52 67.80 9.05 50.64 9.63 53.58 9.64 54.43 8.21 47.78 7.85 49.08 6.74 43.59 5.11 36.85	of GDPEarnings (f.o.b)Payments (f.o.b)7.5149.6038.548.6455.9340.629.4462.1147.709.5267.8046.299.0550.6434.619.6353.5838.599.6454.4343.078.2147.7838.917.8549.0840.676.7443.5937.425.1136.8529.36

Table-1: Remittance as Percentage of GDP, Export and Import and its Growth

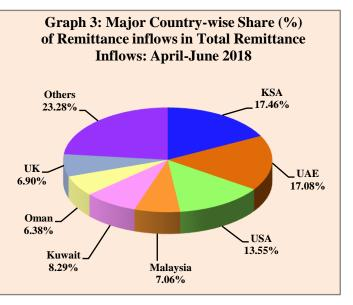
Remittance Inflows: April-June 2018

Remittance sent by the Bangladeshi expatriates stood at USD 4220.69 million during the 4th quarter of FY18 (April-June 2018), which is 10.24 percent and 18.07 percent higher than the previous quarter and the same quarter of the preceding year respectively. During the quarter under report, increase in remittance was mainly due to higher number of migration in the previous quarter to most of the source countries.



Country wise Remittance Inflows

Country-wise remittance inflow during April-June 2018 shows that the largest amount of remittance was received from KSA (USD 736.8 million), which is 17.5 percent of total remittance inflows (**Graph-3**), followed by UAE (17.1 percent), USA (13.6 percent), Kuwait (8.3 percent), Malaysia (7.1 percent), United Kingdom (6.9 percent), Oman (6.4 percent) and other countries (23.3percent). Region-wise remittance



inflows shows that 59.1 percent of total remittances was received from the Gulf¹ countries during April-June quarter of FY18, followed by EU³ countries (10.8 percent), Asia-Pacific²countries (9.5 percent), and other countries (7.1 percent). The amount of remittances received from Gulf countries stood at USD 2492.6 million during the 4thquarter of FY18 which is 15.0 percent and 22.1 percent higher than the previous and the corresponding quarter of the previous year respectively (**Table-2**).The amount of remittance inflows from both EU countries and Asia-Pacific increased significantly compared to the previous quarter and the corresponding quarter of the previous year.

¹Gulf Countries are KSA, UAE, Qatar, Oman, Bahrain, Kuwait, Libya and Iran.

²Asia-Pacific countries are Japan, Malaysia and Singapore.

³EU countries are United Kingdom, Germany and Italy.

Table-2: Group Country-wise Remittance Inflows

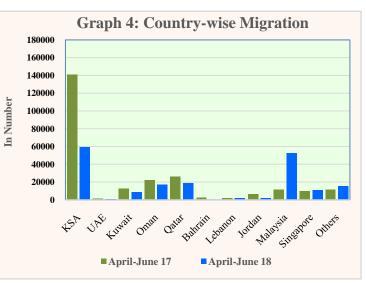
	April-June'17	July-Sep'17	Oct-Dec' 17	Jan-Mar' 18	April-June'18
Gulf Countries	2041.07	1875.28	2032.68	2167.00	2492.55
	57.10	55.30	57.40	56.60	59.06
KSA	607.06	591.99	609.42	653.37	736.80
UAE	587.49	514.70	623.48	570.87	720.91
Qatar	168.44	164.08	174.70	234.69	270.59
Oman	250.92	229.78	221.18	237.83	269.40
Bahrain	141.48	123.71	127.12	146.45	144.34
Kuwait	285.18	250.68	276.25	322.91	349.86
Libya	0.50	0.34	0.53	0.86	0.63
Iran	0.00	0.00	0.00	0.02	0.02
EU Countries	408.74	448.26	410.21	492.93	457.03
	11.43	13.22	11.58	12.87	10.83
United Kingdom	240.54	257.98	240.7	316.2	291.13
Germany	11.04	8.05	10.23	10.19	11.73
Italy	157.16	182.23	159.28	166.54	154.17
Asia-Pacific Countries	361.00	318.76	345.11	404.03	400.91
	10.10	9.40	9.75	10.55	9.50
Japan	7.16	6.35	7.26	9.21	8.62
Malaysia	280.42	239.17	265.22	304.87	297.95
Singapore	73.42	73.24	72.63	89.95	94.34
USA	490.05	481.14	481.04	463.25	572.06
	13.71	14.19	13.58	12.10	13.55
Other Countries	274.00	267.58	272.3	301.43	298.14
	7.66	7.89	7.69	7.87	7.06
Total	3574.86	3391.02	3541.34	3828.64	4220.69

Source: Statistics Department, Bangladesh Bank (from July, 2016) & Foreign Exchange Policy Department, Bangladesh Bank (up to June, 2016).

Note: Numbers in Italic indicate percentage share in total remittance.

Country-wise Migration

About one lakh and eighty eight thousand Bangladeshi have migrated abroad during April-June 2018 (Table-3 and Graph-4) for employment. Most (31.6 percent) of them have migrated to KSA during April-June 2018, followed by Malaysia (27.9 percent), Qatar (10.0 percent), Oman (9.2 percent), Singapore (5.8 percent), Kuwait (4.6 percent),



(In Number)

Jordan (1.0 percent), Lebanon (1.0 percent), UAE (0.5 percent), Bahrain (0.2 percent) and other countries (8.2 percent). Table-3 shows the yearly data on country-wise migration from 2004 to 2017 and quarterly data from April-June 2017 to April-June 2018.

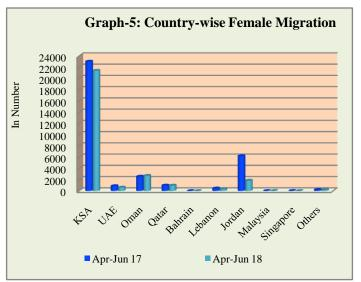
Year	KSA	UAE	Kuwait	Oman	Qatar	Bahrain	Lebanon	Jordan	Malaysia	Singapore	Others	Total
2004	139031	47012	41108	4435	1268	9194			224	6948	23738	272958
2005	80425	61978	47029	4827	2114	10716			2911	9651	33051	252702
2006	109513	130204	35775	8082	7691	16355	0	2822	20469	20139	30466	381516
2007	204112	226392	4212	17478	15130	16433	3541	494	273201	38324	33292	832609
2008	132124	419355	319	52896	25548	13182	8444	682	131762	56581	34162	875055
2009	14666	258348	10	41704	11672	28426	13941	1691	12402	39581	52837	475278
2010	7069	203308	48	42641	12085	21824	17208	2235	919	39053	44312	390702
2011	15030	282734	29	135260	13168	13928	19166	4387	742	48666	34952	568062
2012	21232	215452	2	170326	28801	21777	14864	11726	804	58657	61836	605477
2013	12654	14241	6	134028	57584	25155	15098	21383	3853	60057	65194	409253
2014	10657	24232	3094	105748	87575	23378	16640	20338	5134	54750	74001	425547
2015	58270	25271	17472	129859	123965	20720	19113	22093	30483	55523	53132	555901
2016	143913	8131	39188	188247	120382	72167	15095	23017	40126	54730	52735	757731
AprJun. '17	140917	1271	12907	22288	25914	2681	2048	6287	11794	10023	11387	247517
JulSep. '17	110124	774	12224	15436	12547	1277	1608	5262	34683	11152	10884	215971
OctDec. '17	138911	967	11743	23001	17616	1571	1858	4485	50480	9465	11967	272064
2017	551308	4135	49604	89074	82012	19318	8327	20449	99787	40401	44110	1008525
JanMar. '18	85158	605	10725	20274	21349	391	1774	2413	38865	8553	14094	204201
AprJun. '18	59410	917	8691	17291	18833	288	1837	1924	52513	10964	15381	188049
% Growth (.AprJun. '18 over JanMar '18)	-30.2	51.6	-19.0	-14.7	-11.8	-26.3	3.6	-20.3	35.1	28.2	9.1	-7.9
% Growth (AprJun. '18 over AprJun '17)	-57.8	-27.9	-32.7	-22.4	-27.3	-89.3	-10.3	-69.4	345.3	9.4	35.1	-24.0

Table-3: Trend of Country wise Migration

Source: Bureau of Manpower, Employment and Training, Bangladesh

Country-wise Female Migration

Considering the gender wise migration of expatriates, in April-June 2018 quarter a significant number of Bangladeshi female migrated broad. During this period, about 28.1 thousand Bangladeshi female workers migrated abroad for employment (Table-4). Among the total female migrants, 76.0 percent migrated to KSA, followed by Oman (9.6 percent), Jordan (6.6 percent), Qatar (3.5 percent), UAE (2.2 percent) and



Lebanon (1.2 percent). The remaining 0.9 percent migrated to other countries. Analyzing the data of overseas female employment, it was found that 6.96 lakh female workers migrated for overseas employment from 1991 to 2017, whereas the total number of overseas workers stood at 106.37 lakh during the same period. So, the percentage share of female workers in total overseas workers is very insignificant (6.54 percent) due to various social and cultural barriers. However, the global demand for some occupations belonged to women (nurse, maid servant, etc.) is increasing in the recent years. So, Government may take necessary initiatives to fulfill the demand for overseas female workers through Ministry of Expatriates Welfare and Overseas Employment (MoEW&OE) and Bangladeshi Diplomatic Missions in abroad. Private recruiting agencies may play an important role in this context. Table-4 shows the yearly trend of country wise female migration during April-June 2017 and April-June 2018.

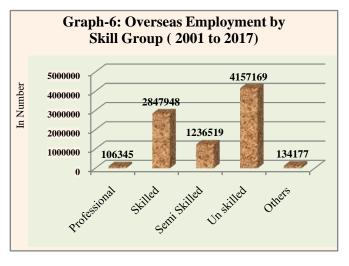
										(In N	umber)
Year	KSA	UAE	Oman	Qatar	Bahrain	Lebanon	Jordan	Malaysia	Singapore	Others	Total
2012	485	6212	4102	6	38	12496	11582	19	75	2289	37304
2013	167	13710	6068	2100	141	10750	21243	23	133	2065	56400
2014	13	23214	11584	6452	121	11990	20134	15	128	2356	76007
2015	20952	24307	16980	8642	403	8782	21776	12	114	1750	103718
2016	68286	5151	12897	5381	79	2450	22689	8	104	1043	118088
Apr-Jun 17	23021	883	2566	977	7	466	6209	6	21	208	34364
Jul-Sep 17	14681	627	1770	622	0	377	5118	3	33	365	23596
Oct-Dec 17	24929	820	2042	743	2	351	4186	12	16	459	33560
2017	83354	3272	9199	3209	21	1642	19872	28	102	1226	121925
Jan-Mar 18	21610	477	2679	872	3	437	2261	3	27	267	28636
April-June 18	21394	623	2710	971	2	349	1847	17	10	212	28135
% Growth (April- June 18 over Jan- Mar.18)	-1.0	30.6	1.2	11.4	-33.3	-20.1	-18.3	466.7	-63.0	-20.6	-1.7
% Growth (April- June 18 over April- June 17)	-7.1	-29.4	5.6	-0.6	-71.4	-25.1	-70.3	183.3	-52.4	1.9	-18.1

Table-4: Trend of Country-wise Female Migration

Source: Bureau of Manpower, Employment and Training, Bangladesh

Overseas Employment by Skill Group

A large number of Bangladeshi expatriates are less/un-skilled and stood at 41.57 lakh during 2001 to 2017. The number of skilled expatriates stood at 28.48 lakh during the same period. The relative composition of skills is changing over time. Based on occupation expatriates are categorized into four groups- professionals, skilled, semiskilled and less skilled. Data on skill group-



wise overseas employment during 1976 to 2017 shows that the highest number (48.2 percent) of expatriates are un-skilled followed by skilled (33.4 percent), semi-skilled (15.2 percent) and professional (2.0 percent) (Annexure-1). In 2017 only 0.45 percent of the migrated work force was professional, followed by skilled (43.1 percent), un-skilled (39.8 percent) and semi-skilled (15.4 percent) (Table-5).

Table-5: Category wise Migration

(In Number)

		Overse	as Employm	ent by Skill G	roup	
Year	Professional	Skilled	Semi- Skilled	Unskilled	Others	Total
2001	5940	42742	30702	109581		188965
	3.14	22.62	16.25	57.99		100.00
2002	14450	56265	36025	118516		225256
	6.41	24.98	15.99	52.61		100.00
2003	15862	74530	29236	134562		254190
	6.24	29.32	11.50	52.94		100.00
2004	12202	110177	28327	113670	8582	272958
	4.47	40.36	10.38	41.64	3.14	100.00
2005	1945	113655	24546	100316	12240	252702
	0.77	44.98	9.71	39.70	4.84	100.00
2006	925	115468	33965	220436	10722	381516
	0.24	30.27	8.90	57.78	2.81	100.00
2007	676	165338	183673	472700	10222	832609
	0.08	19.86	22.06	56.77	1.23	100.00
2008	1864	292364	132825	437088	10914	875055
	0.21	33.41	15.18	49.95	1.25	100.00
2009	1426	134265	84517	246585	8485	475278
	0.30	28.25	17.78	51.88	1.79	100.00
2010	387	90621	20016	272118	7560	390702
	0.10	23.19	5.12	69.65	1.93	100.00
2011	1192	229149	28729	301552	7440	568062
	0.21	40.34	5.06	53.08	1.31	100.00
2012	36084	173331	104721	284153	9509	607798
	5.94	28.52	17.23	46.75	1.56	100.00
2013	689	133754	62528	203058	9224	409253
	0.17	32.68	15.28	49.62	2.25	100.00
2014	1730	148766	70095	193403	11690	425684
	0.41	34.95	16.47	45.43	2.75	100.00
2015	1828	214328	91099	243929	4697	555881
	0.33	38.56	16.39	43.88	0.84	100.00
2016	4638	318851	119946	303706	10590	757731
	0.61	42.08	15.83	40.08	1.40	100.00
2017	4507	434344	155569	401796	12302	1008518
Tatal (2001)	0.45	43.07	15.43	39.84	1.22	100.00
Total (2001 t 2017)	101838	2413604	1080950	3755373	121875	7473640
	1.25	<i>33.58</i>	14.58	49.01	1.58	100.00

Source: Bureau of Manpower, Employment and Training, Bangladesh. Note: Italic numbers indicate percentage share of employment by skill group in total employment.

Bank wise Remittance Inflow: April-June 2018

Banks as the most important functionary of the financial system act as the legal channel for remittance mobilization. A large number of Bangladeshi expatriates working abroad are sending home their hard earned foreign currencies through banking channel. Most of the commercial banks in Bangladesh have been providing services to a large number of migrants working abroad through collecting their remittances from all over the world and distributing this money to their beneficiaries in the shortest possible period.

Among the different group of commercial banks, Private Commercial Banks (PCBs) collect the highest amount of remittance, followed by State owned Commercial Banks (SOCBs), Foreign Commercial Banks (FCBs) and Specialized Banks (SB). During April-June 2018, SOCBs have collected USD 1024.74 million (24.28 percent of total), which is 9.9 percent and 10.3 percent higher than previous quarter and the same quarter of the previous year respectively. Among all SOCBs, Agrani Bank Ltd. held the top position with USD 408.91million and Sonali Bank Ltd. attained the second position with USD 312.85 million.

During the period under report, PCBs have collected USD 3120.74 million (73.94 percent of total), which is 10.5 percent and 21.1 percent higher than the previous quarter and the same quarter of preceding year respectively. Among the PCBs, Islami Bank Bangladesh Ltd. (IBBL) collected highest amount of remittance. IBBL collected USD 820.91million, which is 19.45 percent of total remittance inflow of the country.

During April-June 2018, FCBs have collected USD 39.50million (0.94 percent of total), which is 0.7 percent and 15.1percent higher than the previous quarter and the same quarter of 2017 respectively. Among FCBs, Standard Chartered bank has collected the highest amount of remittance with USD 15.82million.

During April-June 2018, Bangladesh Krishi Bank has received only USD 35.71million as remittance. It was observed that some other banks (Dutch-Bangla Bank Ltd., Janata Bank Ltd, Mutual Trust Bank Ltd., South East bank Ltd., Al-Arafah Islami Bank Ltd., The Trust Bank Ltd., National Bank Ltd., Pubali Bank Ltd., Eastern Bank Ltd., Uttara Bank Ltd, BRAC Bank Ltd., Mercantile Bank Ltd., The City Bank Ltd.etc.) have also played significant role in collecting remittance during April-June 2018. The trend of bank-wise remittance inflows (on quarterly basis) is shown in Table-6.

Table-6:Bank-wise Remittance Inflow (Quarterly Basis)

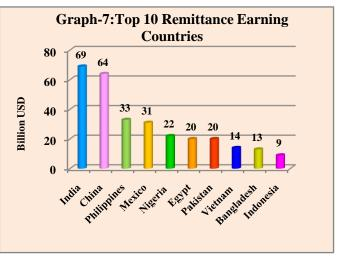
(Million USD)

Bank Name	April-June 17	July-Sep 17	Oct-Dec 17	Jan-Mar 18	April-June 18
Nationalized Commercial Banks	928.64	890.22	847.13	932.09	1024.74
	(25.98)	(26.25)	(23.92)	(24.35)	(24.28)
Sonali Bank	286.35	260.91	259.23	287.05	312.85
Agrani Bank	357.28	325.07	324.59	370.72	408.91
Janata Bank	236.30	214.99	224.77	229.61	248.57
Rupali Bank Ltd	48.31	88.88	38.27	44.07	53.92
Basic Bank Ltd	0.40	0.37	0.27	0.64	0.49
Specialized Banks	34.71	30.10	31.52	33.68	35.71
	(0.97)	(0.89)	(0.89)	(0.88)	(0.85)
Bangladesh Krishi Bank	34.71	30.10	31.52	33.68	35.71
Private Commercial Banks	2577.20	2434.07	2622.43	2823.65	3120.74
	(72.09)	(71.78)	(74.05)	(73.75)	(73.94)
IBBL	700.33	677.29	679.54	778.64	820.91
	(19.59)	(19.97)	(19.19)	(20.34)	(19.45)
National Bank Ltd	130.27	120.73	109.49	117.50	136.45
Uttara Bank Ltd	123.91	123.58	109.55	133.94	119.82
BRAC Bank Ltd	77.64	84.58	104.80	132.07	116.92
Pubali Bank Ltd	112.18	124.55	123.84	120.52	134.33
Prime Bank Ltd	61.86	58.84	89.72	80.43	102.17
AB Bank Ltd	56.27	87.13	49.80	65.07	36.73
NCCBL	85.33	91.09	110.52	85.88	82.93
Eastern Bank Ltd	30.41	23.02	67.12	86.30	25.90
Bank Asia Ltd.	129.11	114.76	100.75	88.95	121.17
South East Bank Ltd.	147.42	138.69	136.86	143.10	148.74
The City Bank Ltd	77.92	96.14	139.66	98.90	103.99
Dhaka Bank Ltd	11.53	5.07	6.41	8.90	23.75
Mutual Trust Bank Ltd.	61.19	63.74	129.13	140.38	150.27
The Trust Bank Ltd	86.02	58.56	85.27	103.02	144.09
Dutch-Bangla Bank Ltd	225.82	169.09	166.31	205.63	256.97
ShahjalalIslami Bank	12.02	7.68	13.34	19.58	18.87
IFIC Bank Ltd	10.37	8.26	10.67	19.58	7.01
UCBL	16.71	17.42	17.41	17.26	17.70
Mercantile Bank Ltd.	78.36	78.82	88.47	61.47	108.83
Jamuna Bank Ltd	57.31	51.55	49.55	40.47	66.19
The Premier Bank Ltd	23.11	17.28	11.55	23.67	17.05
Exim Bank Ltd	14.05	17.28	11.55	10.08	17.03
Social Islami Bank Ltd.	75.73	73.63	62.57	51.28	89.39
	0.01	0.04	0.00		0.13
ICB Islamic Bank				0.00	
First Security Bank Ltd.	38.17	32.56	28.40	32.18	32.48
One Bank Ltd	2.38 65.20	2.24	1.75	19.09	17.23
Al-ArafahIslami Bank Ltd. Standard Bank Ltd		46.27	71.43	94.04	145.95
	26.96	21.99	24.54	25.24	30.20
BD Com. Bank Ltd.	3.14	3.12	2.53	2.71	3.25
NRB Commercial Bank	1.35	0.87	0.93	2.24	1.90
Other Banks	35.12	23.26	19.54	24.59	29.04
Foreign commercial Banks	34.31	36.63	40.25	<u>39.22</u>	39.50
HSBC	(0.96)	(1.08)	(1.14) 7.26	(1.02)	(0.94)
	8.55	7.57		7.16	5.16
Standard Chartered Bank	12.41	15.73	14.89	15.60	15.82
Woori Bank Ltd	10.56	10.85	12.12	12.83	13.91
Com. Bank of Ceylon	2.58	2.26	5.67	3.28	3.87
Citi Bank NA	0.02	0.04	0.20	0.27	0.62
Bank Al Falah	0.15	0.12	0.08	0.05	0.04
State Bank of India	0.03	0.06	0.03	0.03	0.08
Habib Bank Ltd	0.00	0.00	0.00	0.00	0.00
National Bank of Pakistan	0.01	0.00	0.00	0.00	0.00
Total	3574.86	3391.02	3541.34	3828.64	4220.69

Source: Statistics Department, Bangladesh Bank. Note: Numbers in bracket indicate percentage share of total remittance.

Global Comparison

The World Bank report titled "Migration and Development Brief April, 2018", observed that, Bangladesh still retained the 9th position in 2017 among the world's top ten remittance earner countries and 3rd in South Asian region. India is the world's top most remittance earners country followed by China, Philippines, Mexico, Nigeria, Egypt and Pakistan. Table-7 shows the top 10



remittance earning countries based on the amount of remittance and as percentage share of GDP in 2017.

Top 10 rem	nittance earning countries	Top 10 countries (As Percentage Share of GDP)*				
Country	Amount of remittance (Billion USD)	Country	Percentage Share of GDP			
India	69	Kyrgyz Republic	35			
China	64	Tonga	33			
Philippines	33	Tajikistan	31			
Mexico	31	Haiti	29			
Nigeria	22	Nepal	29			
Egypt	20	Liberia	27			
Pakistan	20	Comoros	21			
Vietnam	14	Gambia	21			
Bangladesh	13	Moldova	20			
Indonesia	9	Honduras	19			

Table-7: Top 10 Remittance Earning Countries in 2017

Source: Migration and Development Brief 29, World Bank, April, 2018.

**Top 10 Countries according to percentage share of GDP (%) in 2017.

Recent Policy Measures towards Migrant Workers

Bangladesh government and Bangladesh Bank have taken various regulatory and institutional measures to promote remittances through formal channel, which successfully contributed to boost the remittance inflow. The Ministry of Expatriates' Welfare and Overseas Employment (MoEW&OE) has started various projects under the ADP of FY 2016-17.

Policy Measures by the government

With a view to protect the rights of all migrant workers and their families, the cabinet approved a more detailed and comprehensive "Expatriates' Welfare and Overseas Employment Policy 2016" on 11January 2016 in line with the Overseas Employment and Migration Act 2013 and the United Nations' international convention. The new policy replaced the 'Overseas Employment Policy 2006'. The main objective of the policy is to ensure safety and security of the migrant workers, who are contributing significantly to the country's economic development, and their families. This policy includes a provision for setting up a 'National Migration Forum' to supervise the policy implementation. The policy also proposed the formation of a national steering committee comprising ministers and secretaries of the concerned ministries to deal with issues relating to overseas employments. The policy recommends providing proper training to migrant workers and taking up labor migration diplomacy across the globe and fixing up the possible reasonable costs for migration in a transparent way by the Bangladesh Overseas Employment and Services Limited. An important objective of this policy is to simplify the migration process for the female workers who are seeking overseas jobs. The policy also recommends increasing the number of female officials in Bangladeshi missions abroad, particularly in those countries where an increased number of Bangladeshi women are working. Apart from G to G facilities with low cost migration, government has recently also given strong emphasis on private sector labor migration process.

Projects under the ADP

For skill development, the following projects are in progress-

- Renovation and Modernization of Bangladesh Institute of Marine Technology (January 2014 to June 2018);
- Establishment of Bangladesh-IDB Friendship Technical Teachers Training Institute (July 2015 to June 2019);
- Establishment of Technical Training Center (TTC) at Upazilla level (July 2015 to June 2019);
- Enhancement of the Vocational Training Program of TTC in Rajshahi and Faridpur under KOICA's Deep Program (July 2015 to December 2018);
- Capacity Development Program of TTC, Rajshahi (January 2016 to December 2019).

Measures taken by the Bangladesh Bank

For boosting up remittance inflows in the banking channel, Bangladesh Bank has taken a number of measures in recent years

- For the purpose of quick delivery of remittances to beneficiaries through bank-tobank clearing systems, Bangladesh Electronic Funds Transfer Network (BEFTN) was established on 28 February 2011 with other funds transfer activities;
- To speed up remittance inflows and distribution, the approval mechanism of drawing arrangements among Bangladeshi banks and foreign exchange houses abroad has been simplified. Presently, 1142 drawing arrangements are active and they are playing an important role of bringing remittance to Bangladesh.
- To increase the competition among the money transmitters, commercial banks are instructed to make the contracts with Multinational Money Remitters/ Exchange Houses to avoid Pay Cash Exclusivity Clause which can create monopoly in the market.
- Establishment of exchange houses/branch offices abroad by local banks has been approved. 34 exchange houses/branch offices/representative offices of different

local banks are operating their programs in different countries (UK, USA, Australia, Singapore, Malaysia, Greece, Italy, Canada, Oman and Maldives).

- Besides, bank branches, 26 micro-finance institutions, branches of Bangladesh Post Office and Singer Outlets are permitted to operate distribution of remittances. To promote remittance inflows and distribution network, these institutions through their branches in remote areas in the country are playing important role to ensure quick delivery of remittance. 18 of 24 approved banks have already started their services to channel remittance through the outlets of mobile phone operators.
- To mobilize the remittance flows under the drawing arrangement, the maximum time to give out remittances to beneficiary level has been re-fixed to 2 working days instead of 72 hours.
- To encourage the workers to remit their earnings through the banking channel CIP facilities and special citizen facilities for Bangladeshi expatriates have been extended.
- Customer Right Preservation Centre has been established by the Bangladesh Bank to receive the complaints regarding remittance from the Bangladeshi expatriates or their domestic beneficiaries directly.
- Three NRB commercial banks have started their operations in Bangladesh to facilitate investment by Non Resident Bangladeshi.
- Non-Resident Bangladeshis (NRBs) are allowed to open Non-Resident Foreign Currency Deposit (NFCD) accounts with authorized dealer banks at home to credit their retirement benefits, periodical pensions, superannuation benefits, etc. as per employment agreement with employers. The balance held in these accounts can be used for settlement of legitimate payment abroad.
- To ease the remittance for import payment against expired Letter of Credit Authorization Form (LCAF) which is restricted without obtaining its revalidation, ADs are allowed to effect remittances within 30 months of issuance LCAF against import of capital machinery without obtaining its revalidation. Revalidation of LCAF is not required for remittances against import out of fund held in foreign currency accounts of importers which are maintained under general or special authorization from Bangladesh Bank.

- For the registration fee for medical check-up of migrant workers, ADs are allowed to remit the fee to the Bank Account of the beneficiaries in case of invoices specifying details of the check-up by persons and deduction of applicable taxes.
- For issuing shares in favor of the non-residents by debit to the non-resident Taka accounts, ADs maintain non-resident Taka accounts in the names of their overseas branches and correspondents against inward remittance in convertible foreign currencies. ADs will issue certificate in support of the payment from such account for purchase of shares in Bangladeshi companies.
- Authorized Dealer banks are allowed to issue guarantee, bid bond or performance bond in local currency against equivalent Taka on behalf of a non-resident firm/company favoring residents in Bangladesh provided a back to back foreign currency guarantee with suitable coverage for exchange rate fluctuation from counter guarantee issuing banks abroad.
- In order to enhance housing finance facility, NRBs may avail housing finance facility at a maximum debt equity ratio of 75:25 instead of existing debt equity ratio of 50:50.
- To enhance the quality of remittance service for NRBs, Bangladesh Bank has instructed all AD banks to establish Remittance Help Desk in their branch offices.
- According to the Wage-Earner Development bond Rules, 1981 payment methods in Taka currency received against inward remittance is permissible for purchase of Wage-Earner Development Bond (WEDB). Despite the above instruction, misunderstanding is observed regarding utilization of fund held in Taka accounts fed by inward wage remittances for purchase of WEDB. It is mentionable that Taka fund credited in non-resident Taka account of Bangladesh nationals residing abroad or in resident Taka accounts of their beneficiaries against inward remittances through normal banking channel or authorized exchange house channel.
- Branch operations of foreign banking companies need to share expenses of their head offices against benefits accrued to operations in Bangladesh. These expenses of head offices are incurred on account of the general management, administration and strategy of the whole company including its foreign branches. Head offices allocate these expenses to their branches in accordance with standard practices. Bangladesh Bank has given some instructions to facilitate smooth operations of

branches of foreign banking companies in Bangladesh. In this case, Authorized Dealers may remit such expenses without prior approval from Bangladesh Bank subject to observance of the following instructions: (a) Gross remittable amount (before deduction of source tax) shall not exceed the limit as allowed in income tax regulations of the country; (b) The remittance is subject to compliance of taxes regulations like deduction and payment of applicable source tax and VAT. (c) Head office expenses need to be supported by certificate issued by the head office auditors in line with global standard; (d) The expenses will not be remittable before the close of financial statements; (e) There should be separate disclosure in the audited Financial Statement for such expenses.

Within 15 days of remittance, a set of documents related to the remittances is to be forwarded to Foreign Exchange Investment Department, Bangladesh Bank; Head Office with an undertaking to the effect that any amount detected by Bangladesh Bank as excess remittance during post facto checking shall be repatriated immediately.

Annexure: 1

						Up to Dec., 2017		
Year Worker's Category								
	Professional	Skilled	Semi-skilled	Less-skilled	Others	Total		
976	568	1,775	543	3,201	10-0	6,0		
977	1,766	6,447	490	7,022	-	15,1		
978	3,455	8,190	1,050	10,114	141	22,8		
979	3,494	7,005	1,685	12,311	120	24,4		
980	1,983	12,209	2,343	13,538	325	30,		
981	3,892	22,432	2,449	27,014	2.0	55,		
982	3,898	20,611	3,272	34,981		62,		
983	1,822	18,939	5,098	33,361	18:00	59,2		
984	2,642	17,183	5,484	31,405	()=()	56,7		
985	2,568	28,225	7,823	39,078	8-8	77,0		
986	2,210	26,294	9,265	30,889	843	68,0		
987	2,223	23,839	9,619	38,336		74,0		
988	2,670	25,286	10,809	29,356	323	68,		
989	5,325	38,820	17,659	39,920		101,		
990	6,004	35,613	20,792	41,405		103,		
991	9,024	46,912	32,605	58,615	2.52	147,1		
992	11,375	50,689	30,977	95,083	(188,		
993	11,112	71,662	66,168	95,566	-	244,		
994	8,390	61,040	46,519	70,377	14	186,3		
995	6,352	59,907	32,055	89,229	12 - C	187,		
996	3,188	64,301	34,689	109,536	323	211,		
997	3,797	65,211	43,558	118,511		231,0		
998	9,574	74,718	51,590	131,785	100	267,		
999	8,045	98,449	44,947	116,741		268,		
000	10,669	99,606	26,461	85,950	1.000	222,		
001	5,940	42,837	30,702	109,581	5.45	189,		
002	14,450	56,265	36,025	118,516	848	225,2		
003	15,862	74,530	29,236	134,562		254,		
004	12,202	110,177	28,327	113,670	8582	272,9		
005	1,945	113,655	24,546	100,316	12240	252,7		
006	925	115,468	33,965	220,436	10722	381,5		
007	676	165,338	183,673	472,700	10222	832,		
800	1,864	292,364	132,825	437,088	10914	875,0		
009	1,426	134,265	84,517	246,585	8485	475,2		
010	387	90,621	20,016	272,118	7560	390,		
011	1,192	229,149	28,729	301,552	7440	568,0		
012	36,084	173,331	104,721	284,153	9509	607,		
013	689	133,754	62,528	203,058	9224	409,3		
014	1730	148,766	70,095	193,403	11690	425,0		
015	1,828	214,328	91,099	243,929	4697	555,		
016	4,638	318,851	119,946	303,706	10590	757,		
017	4,507	434,344	155,569	401,796	12,302	1,008,		
1	232,391	3,833,406	1,744,469	5,520,493	134,177	11,464,9		
%	2.03	33.44	15.22	48.15	1.17	100.0		

